## NS-200FC

## Industrial 10/100 Base-T to 100 Base-FX Fiber Optics Converter



#### Introduction:

The NS-200FC is an Ethernet (10/100Base-TX) to Fiber Optic (100Base-FX) converter. The Ethernet supports 10/100M auto-negotiation feature and auto MDI/MDIX function.

The NS-200FC operates at either half or full duplex mode. In full duplex mode, range is 2km with 62.5/ 125 $\mu$ m fiber cables; in half duplex mode, range is 412m with 62.5/ 125 $\mu$ m fiber cables.

It contains "soft start" function with overload protection, high-low voltage protection. The width of the NS-200FC is just 32.30 mm, so it can be used where space is important.

#### Features:

- Automatic MDI / MDI-X crossover for plug-and-play
- Each port supports both 10/100 Mbps speed auto negotiation
- Store-and-forward architecture
- Full duplex IEEE 802.3x and half duplex backpressure flow control
- Supports +10 ~ +30V DC voltage
- Supports operating temperatures from 0 °C ~ +70 °C
- DIN rail mount for industrial usage

#### Specifications:

- Compatibility: IEEE 802.3, IEEE802.3u, And IEEE802.3x
- Interface: 10/100 Base-T and 100 Base-FX(Multi-mode; SC connector)
- Ethernet Port: 10/100 Mbps x 1
- · Provides LEDs for network and power monitoring
- ESD Protection:

8KV Contact Discharge 15KV Air-Gap Discharge

• Fiber Optic Transmission distance:

Multi mode fiber: 50/125, 62.5/125 or 100/140  $\mu$ m , 412 m for half duplex, 2 km for Full duplex

• Ethernet Cables:

10 Base-T (Cat.3, 4, 5 UTP cable; 100m Max.) 100 Base-T (Cat.5 UTP cable; 100m Max.)

• Environment:

Operating temperature:  $0 \,^{\circ}\text{C} \sim +70 \,^{\circ}\text{C}$ Storage Temperature:  $-20 \sim +85 \,^{\circ}\text{C}$ 


Relative Humidity: 10% to 90% non-condensing

- Dimensions: 32.30 x 99.00 x 77.50 mm (W x H x D)
- Power requirements: +10 to 30V DC (Removable Terminal Block)
- Power consumption: 0.12A@24Vdc (+/- 5%, arrowed)

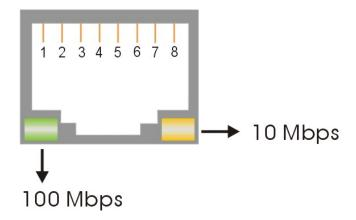
#### **LED** functions:

Standard RJ45 female connectors are provided. A standard RJ45 plug cable is necessary to connect your device to the unit since switch that supports auto crossover. Figure 1 shows the LED indicator functions. The module includes an internal.

### Figure1:




Function	LED Color	Description
Power	Red	Power is On
	Off	Power is Off
Fiber Optic	Yellow_ On	Full Duplex Mode
	Yellow_ Off	Half Duplex Mode
	Green_ On	Link/Act
	Green_ Off	Not Networking
Ethernet	Yellow	Link to 10 Mbps
	Green	Link to 100 Mbps
	Off	Not Networking



## Application Note:

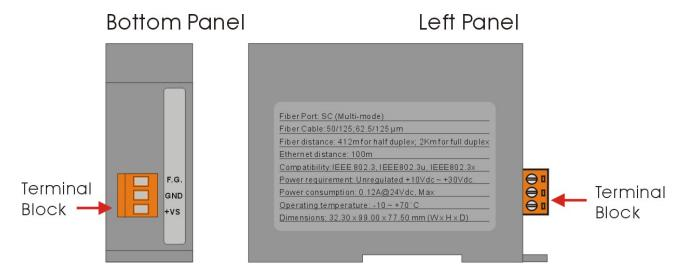
Figure 2 shows common media conversion system network topologies. This figure is a simple end-to-end configuration; it is easy way to verify proper operation of the media converter(s), assuming that the Network Interface Cards (NIC's) or Ethernet ports in each PC/workstation end link partner are properly configured.



## **Checking Power:**

Since the NS-200FC consumes 2.9W Max, ensure that your power supply is able to meets this demand. The Input voltage range is between +10 and +30VDC.

External power supply is connected using the removable terminal block as shown below:



#### Pin Function For Terminal Block:

External power supply is connected using the removable terminal block:

**+Vs**: Power input +10 to +30V

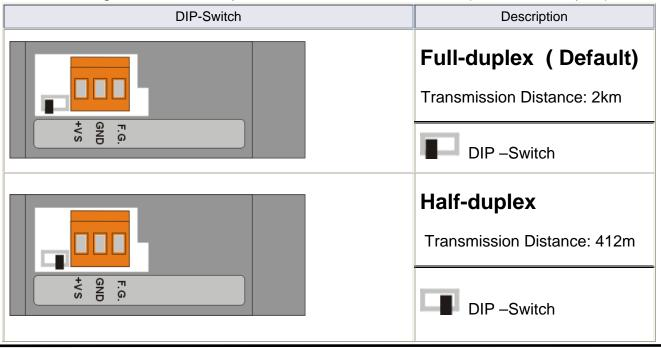
**GND**: Ground

**F.G.**: F.G. stands for Frame Ground (protective ground). It is optional. If you use this pin, it can reduce EMI radiation; improve EMI performance and ESD protection.

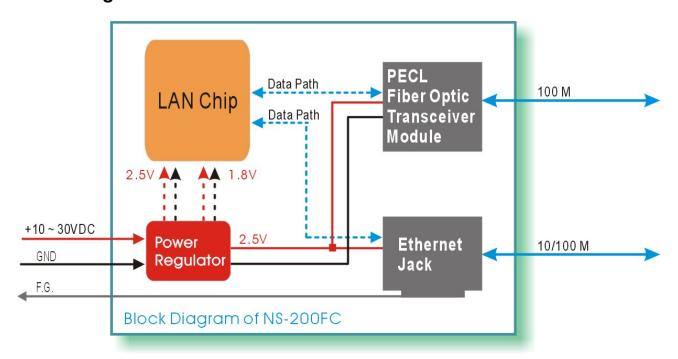
## Full / Half-Duplex Selection:

There are two modes of data transmissions, full-duplex and half-duplex transmission. The data can be transmitted in both directions on a single carrier at the same time when you select Full-duplex mode. But the data can only be transmitted in one direction on a single carrier at the same time when you select Half-duplex mode. You may select Full or half-duplex mode according to your equipment requirement.

You can configure full or half-duplex NS-200FC via DIP –Switch. (Default: full-duplex).



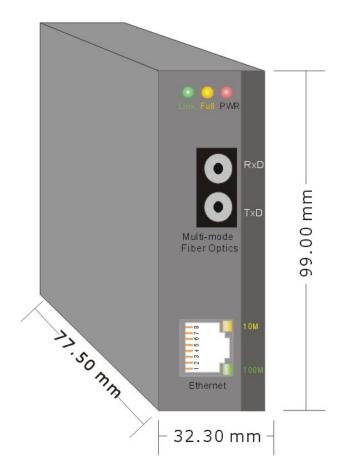
## Block Diagram:



#### **Dimensions:**

The width of the NS-200FC is just 32.30 mm, so it can be used where space is important.

# Profile Panel



## Front Panel

