12/16-bit high performance multi-function DAQ boards



Features

- 32-bit +5V PCI Bus, Plug & Play
- 12/16-bit resolution
- Up to 330KS/s sampling rate
- Single-ended or differential analog input
- On-board FIFOs
- Software programmable gain
- Two 12-bit independent programmable DAC
- 16 digital input / 16 digital output channels

Functional Description

The PCI-180X series is a family of high performance data acquisition board for PC with PCI bus. It features a continuous, 330KHz, gap-free data acquisition under DOS and Windows. This family has the same architecture: one 12-bit 330KHz A/D converter, two 12-bit independent D/A converters, 16-channel digital input and 16-channel digital output. The PCI-1800H/L provides 16-channel single-ended or 8-channel differential analog input. The PCI-1802H/L provides 32 channel single-ended or 16-channel differential analog input. The -H means high gain mode and the -L means low gain mode. Two DACs of the multifunction card are independent bipolar voltage output with jumper selectable voltage output range.

The scan function of PCI-180X is so amazing. We call it "MAGIC SCAN". It scans with two modes: "Fix channel scan" and "Variable channel scan". The "Magic scan" mechanism not only scan the different input channels at vastly different rates, but also at different gain. Even in multi-channel scan, both modes can be up to 330K samples per second.

The PCI-180X series also has other outstanding features. For example:

- 1. The data transfer rate of digital I/O is up to 2.1 M words/second (non-burst mode).
- The throughput of D/A is up to 2.1MHz throughput max.
- 3. Provides three flexible external trigger modes, such as post-trigger, pre-trigger, middle trigger.
- 4. Provides M-function and Continue Capture function. The PCI-1202H/L is very similar to PCI-1802H/L. The different items between the PCI-1802 and PCI-1202 are given as follows:
- A/D sampling rate is 110K samples/second for PCI-1202.
- FIFOs size is 1K samples for PCI-1202.
 The PCI-1602 is very similar to PCI-1802L. The

different items between the PCI-1802 and PCI-1602 are given as follows:

- 16-bit A/D converter
- A/D sampling rate is 200K sample/second for PCI-1602F.
- A/D sampling rate is 100K sample/second for PCI-1602.

Applications

- High speed data acquisition system
- Process monitor and control
- Vibration analysis
- Digital pattern generator from digital I/O port
- Continue data capture

"MAGIC SCAN" Function

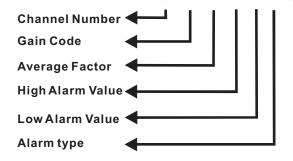
The "MAGIC SCAN "controller is a innovative design. It has the following features:

- 1. Different gain for each scan channel
- 2. Non-sequential order for channel scan
- 3. Different sampling rate for each scan channel
- 4. Programmable different digital filter for each scan channel
- 5. Programmable high/ low alarm function, provide four different alarm monitor mode for each scan channel
- 6. The scan sampling rate can maintain at max. sampling rates without sacrifice the speed
- 7. Provide three external trigger: Pre-trigger, Post-rigger, Middle-trigger
- 8. Easy programming

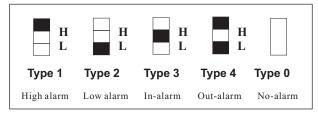
The PCI-1800 can measure the high frequency signal and low frequency signal with different sampling rate. In other words, the user doesn't have to waste valuable data memory for low speed channel. It can measure small signal and large signal at the same time. The digital filter can filter out some noisy signal. The programmable high/ low alarm function will be very helpful for some monitor application system.

12/16-bit high performance multi-function DAQ boards

The Format of Function Call P180X Add To Scan (N, G, AF, H, L, A)



Alarm type



M Function

M_Function is used to support simultaneous gap-free A/D, D/A at full-rated throughput. The user can use the D/A channel to send out the pre-defined signal pattern to the external device and measure the output signal simultaneously. The M_Function can be executed under DOS, Windows and Linux. Some programming language (VC/C++, BC++, VB, Delphi), Java and package (LabVIEW) can call the M_Function.

Continue Capture Function

The PCI-180X/1602/1202 provide different continuously capture functions.

- 1.Continuous Capture at Low speed. The acquired data can be display at the monitor simultaneously. No storage is required. Therefore the user can monitor the data continually.
- 2.Continuous Capture at high speed. The acquired data should be saved into the DRAM of PC. The capture period should be limited to the Memory size.
- 3.Continuous Capture at high speed. The acquired data should be saved into the SRAM card of PC. The capture period should be limited to the Memory size. The user should have to calculate the memory size according to the sampling rate and the capture period.

The Continue Capture function can be executed under DOS, Windows and Linux. Continuous Capture function can support multiple boards.

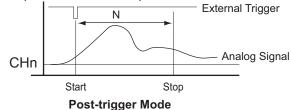
FIFO Size

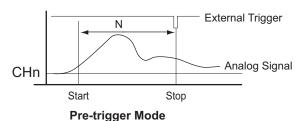
How many FIFOs is large enough for your application? It depends on your application. You can calculate the time buffer using the following formula. For example, the FIFO size of PCI-1800 is 1K samples. The maximum. Sampling rate of the board is 330KS/s. The time buffer you can get is 1K Samples (FIFO Size) / 330K Samples/s = 3.03ms. It is enough for regular application under the DOS. For some complicated multi-tasking applications, the user have to know the FIFO size he needs; otherwise the data might be lost. The PCI-1800 series provide the possibility to upgrade the FIFO size.

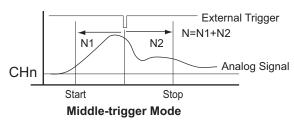
Diverse Trigger Mode

PCI-180X series provide diverse internal and external trigger modes. The internal trigger includes software trigger and pacer timer trigger. The external trigger includes the following trigger modes.

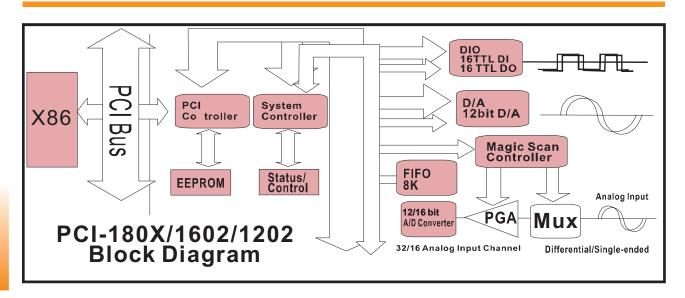
- Post-trigger mode: Acquisition begins after an external trigger and continues until the specified number of samples are collected.
- Pre-trigger mode: Acquisition occurs before an external trigger occurs.
- Middle-trigger mode: Acquisition occurs before and after an external trigger occurs. The samples number can be pre-defined.







12/16-bit high performance multi-function DAQ boards



Specifications

Analog Input

Number of channels:

PCI-1802/1602/1202: 32 single-ended or 16 differential PCI-1800: 16 single-ended or 8 differential

• Resolution: PCI-1802/1800/1202: 12-bit

PCI-1602: 16-bit

• ADC conversion rate: PCI-1802/1800: 330 KS/s

PCI-1602F: 200 KS/s PCI-1602: 100 KS/s PCI-1202: 110 KS/s

• Input impedance: 10,000 M Ω //6pF • Over voltage protection: ± 35 V • Accuracy: 0.01 % of reading , ± 1 bit

Linearity: ±1 bitOn chip sample & hold

• FIFO size: PCI-1202/1800: 1K samples (option 8K)

PCI-1802/1602: 8K samples

PCI-1602 Input Range

Gain	Bipolar	PCI-1602F Sampling Rate(Max.)	PCI-1602 Sampling Rate(Max.)
1	±10V	200KS/s	100KS/s
2	±5V	200KS/s	100KS/s
4	±2.5V	200KS/s	100KS/s
8	±1.25V	200KS/s	100KS/s

PCI-1800H/1802H/1202H Input Range

Gain	Bipolar	Unipolar	Sampling Rate(Max.)
0.5	±10	Х	44KS/s
1	±5	0~10	44KS/s
5	±1	Х	36KS/s
10	±0.5	0~1	36KS/s
50	±0.1	X	7KS/s
100	± 0.05	0~0.1	7KS/s
500	±0.01	X	0.8KS/s
1000	± 0.005	0~0.01	0.8KS/s

PCI-1800L/1802L/1202L Input Range

Gain	Bipolar	Unipolar	Sampling Rate(Max.)		
			180X 1202		
0.5	±10	X	330KS/s	110KS/s	
1	±5	0~10	330KS/s	110KS/s	
2	±2.5	0~5	330KS/s	110KS/s	
4	±1.25	0~2.5	330KS/s	110KS/s	
8	± 0.625	0~1.25	330KS/s	110KS/s	

Analog Output

Number of channels: 2 independent

Type: 12-bit double buffered

Linearity: 0.006% FS
Settling time: 0.4 μ S

Output range: -5V~5V or -10V~10V

• Output Driving: +/- 5 mA

Timer

• Three 16-bit independent timer, 8MHz input clock

Timer 0: Internal pacer trigger timer

• Timer 1: External pacer trigger

• Timer 2: Machine independent timer for settling time delay

Digital I/O

• 16 TTL-level input

• Input low VIL = 0.8V max; IIL =-0.4mA max

• Input high VIH = 2.0V min; IIH = $20 \,\mu$ A max

• 16 TTL-level output

Output low Vol = 0.5V max; @lol =8 mA max

● Output high VoH = 2.7V min; @IOH =0.4 mA max

General Specifications

 I/O connector: one 37-pin D-Sub female two 20-pin ribbon male

Power requirements:

Device	PCI-180X	PCI-1602	PCI-1202
+5V	1600 mA	1200 mA	1400 mA

Operating temperature: 0 ~ 60°C

• Operating humidity: 0 ~ 90% non-condensing

Storage temperature: -20 ~ 70°C

Dimensions: 200 mm x 105 mm (PCI-180X)

205 mm x 105 mm (PCI-1202 / 1602)

12/16-bit high performance multi-function DAQ boards



PCI-1602

DN-37 DIN-rail mounting terminal board
DB-37 Directly connection terminal board
DN-20: DIN-rail mounting terminal board
DB-16P: 16-channel isolated digital input board
DB-16R: 16-channel SPDT relay board

ADP-20/PCI: 20-pin extender

PCI-1202H



Ordering Information

Standard

PCI-1800H: 16-channel 12-bit 44KS/s high gain

multi-function board

PCI-1800H/S: PCI-1800H with DB-8225 **PCI-1800H/NDA:** PCI-1800H without DB-8225

PCI-1800L: 16-channel 12-bit 330KS/s low gain

multi-function board

PCI-1800L/S: PCI-1800L with DB-8225 **PCI-1800L/NDA:** PCI-1800L without DB-8225

PCI-1802H: 32-channel 12-bit 44KS/s high gain

multi-function board

PCI-1802H/S: PCI-1802H with DB-1825

PCI-1802L: 32-channel 12-bit 330KS/s low gain

multi-function board

PCI-1802L/S: PCI-1802L with DB-1825

PCI-1602F: 32-channel 16-bit 200 KS/s multi-function

board

PCI-1602F/S: PCI-1602F with DB-1825

PCI-1602: 32-channel 16-bit 100 KS/s multi-function

board

PCI-1602/S: PCI-1602 with DB-1825

PCI-1202H: 32-channel 12-bit 44 KS/s high gain

multi-function board

PCI-1202H/S: PCI-1202H with DB-1825

PCI-1202L: 32-channel 12-bit 110 KS/s low gain

multi-function board

PCI-1202L/S: PCI-1202L with DB-1825

Optional

DB-1825: Screw terminal board with break area for filter

circuitry added for PCI-1802/1602/1202

DB-8225: Screw terminal board with CJC for PCI-1800

DB-889D: 16-channel multiplexer and signal conditioning board for PCI-1800

Pin Assignment

CON1				CON2						
DO 0 1 DO 2 3 DO 4 5 DO 6 7 DO 8 9 DO 10 11 DO 12 13 DO 14 15 D.GND 17 +5V 19	0000000000	0000000000	2 4 6 8 10 12 14 16 18 20	DO 1 DO 3 DO 5 DO 7 DO 9 DO 11 DO 13 DO 15 D.GND +12V	DI 0 DI 2 DI 4 DI 6 DI 8 DI 10 DI 12 DI 14 D.GND +5V	1 3 5 7 9 11 13 15 17	0000000000	0000000000	2 4 6 8 10 12 14 16 18 20	DI 1 DI 3 DI 5 DI 7 DI 9 DI 11 DI 13 DI 15 D.GND +12V

PCI-1802/1602/1202 CON3

		_			
D.GND DA2 OUT AI 31 AI 30 AI 29 AI 28 AI 27 AI 26 AI 25 AI 24 AI 23 AI 22 AI 21 AI 20 AI 19 AI 18 AI 17 AI 16	37 36 35 34 33 32 31 30 29 28 27 26 25 24 23 22 21 20	000000000000000000000000000000000000000	0000000000000000000	19 18 17 16 15 14 13 12 11 10 9 8 7 6 5 4 3 2 1	Ext Trg DA1 OUT A.GND AI 15 AI 14 AI 13 AI 12 AI 11 AI 10 AI 9 AI 8 AI 7 AI 6 AI 5 AI 4 AI 3 AI 2 AI 11 AI 10 AI 9 AI 8

PCI-1800 CON3